

Phytomedicinal aspects of sesquiterpenoid peroxides: Origin, structures and biological activity

Siddiq A¹, Yaremenko I², Terent'v AO², Glorizova TA³, Dzhemileva LU⁴, D'yakonov AV⁴, Vil V² and Dembitsky VM^{2,4*}

¹Department of Pharmacology, University of Karachi, Karachi 75270, Pakistan

²N.D. Zelinsky Institute of Organic Chemistry, Russian Academy of Sciences, Leninsky Prospect 47, Moscow 119991, Russia

³Institute of Biomedical Chemistry, Russian Academy of Sciences, Moscow 119121, Russia

⁴Institute of Petrochemistry and Catalysis, Russian Academy of Sciences, Ufa 450075, Russia

Abstract

Sesquiterpenoid peroxides are a rare group of natural metabolites isolated predominantly from various parts of plants. The biological activity of sesquiterpene peroxides has hardly been studied. This review provides information on the biological activity of 80 natural sesquiterpene peroxides. All isolated chemical compounds are divided into two groups. The first group includes sesquiterpene hydroperoxides and the second group includes sesquiterpene lactone endoperoxides. To determine the biological activity of sesquiterpene peroxides, we used the computer PASS program, which contains more than 1,000,000 natural and synthetic chemicals that exhibit more than 10,000 different activities. As shown by the analysis of these compounds, sesquiterpene peroxides are inhibitors of cell adhesion and also demonstrate antiulcer activity. In addition, individual representatives of sesquiterpene hydroperoxides showed antineoplastic and antimetastatic activity. On the other hand, sesquiterpene lactone endoperoxides demonstrated anti-inflammatory and antiprotazoal properties. The new data presented showed that sesquiterpene peroxides are an interesting group of natural medicinal preparations that can be used in pharmacology, medicine and related fields.

Introduction

Natural sesquiterpenoids are known to consist of three isoprene units and can be acyclic or contain up to three rings including many different combinations [1-5]. These compounds are found in various parts of plants [6-17], insects [18,19], and marine algae and invertebrates [1,2,20,21], and are also produced by fungal species [22,23] and bacteria [24]. Sesquiterpenoid peroxides are a rare group of natural drugs, and these compounds are produced by microorganisms and are also found in marine algae and invertebrates, fungi and of plants [25-32].

To study the activity of natural sesquiterpenoid peroxides, we used the PASS program, which contains information about a million chemical compounds and more than 10,000 biological activities of both natural and synthetic compounds [33]. The algorithm for practical use of PASS has been described in detail in several publications [34-37]. In the literature, there are few such articles that link the structure of natural sesquiterpenoids and their biological activity [38-40]. As a rule, the PASS program used in 95% confirms the activity of compounds obtained by extensive *in vivo* or *in vitro* and also provides an opportunity to see a wider range of biological activities for an individual metabolite.

This review is devoted to an interesting group of natural sesquiterpenoid peroxides and the study of their predicted biological activity.

Sesquiterpenoid hydroperoxides

Acyclic terpenes as a rare group of natural hydroperoxides (1-6, structures are shown in Figure 1, and activity is shown in Table 1) and also the davanone type hydroperoxides, (7-12) including arteincultone (7) and epi-artecultone (8) were found in the aerial parts of flowering plants *Artemisia abrotanum* [41]. Arteincultone (7)

was also recovered from extracts of *A. herba-alba* [42] and *Artemisia aucheri* and it showed strong anticancer activity against the MCF-7, SK-N-MC and A2780 cell lines with IC₅₀ values of 8.5, 9.6 and 10.9 µg/mL, respectively [43], and modest antimalarial activity against *Plasmodium falciparum* [44,45].

Hydroperoxide called litseaverticillol E (13) was detected in the extracts of the leaves and twigs of *Litsea verticillata* and structure was confirmed by synthesis [46,47]. Two bisabolane-type sesquiterpenes called peroxyllipidulcine A (14) and B (15) were isolated from the aerial parts of *Lippia dulcis* [48]. The aerial parts of *Carthamus lanatus* afforded two oxygenated bisabolane fucoside (16) [49], and bisabolene derivative (17) was found from the aerial parts of *Achillea clavennae* [50]. The *Carthamus glaucus* known as the glaucous star thistle contained bisabolene fucopyranoside (18) [51]. Two isomeric sesquiterpene hydroperoxides called santalane (19) and isocampherene (20) were isolated from a dichloromethane extract of *Illicium tsangii* [52-54]. A eudesmane derivative hydroperoxygynuradiene (21) has been obtained from the root of *Gynura bicolor* [55]. The aerial parts of *Aster spathulifolius* was the source for cytotoxic sesquiterpene hydroperoxide, 7β-hydroperoxyeudesma-11-en-4-ol (22) [56,57], and compound (23) was discovered from two plant species *Xylopija emarginata* and *Ecdysanthera rosea*, respectively [58,59].

***Correspondence to:** Valery M. Dembitsky, N.D. Zelinsky Institute of Organic Chemistry, Russian Academy of Sciences, Leninsky Prospect 47, Moscow, 119991, Russia, Tel: 7 916 385 40 80, Fax: 7(499)135 53 28, E-mail: devalery@ioc.ac.ru

Key words: hydroperoxides, endoperoxides, plant, sesquiterpenoids, activity

Received: September 18, 2019; **Accepted:** October 02, 2019; **Published:** October 10, 2019

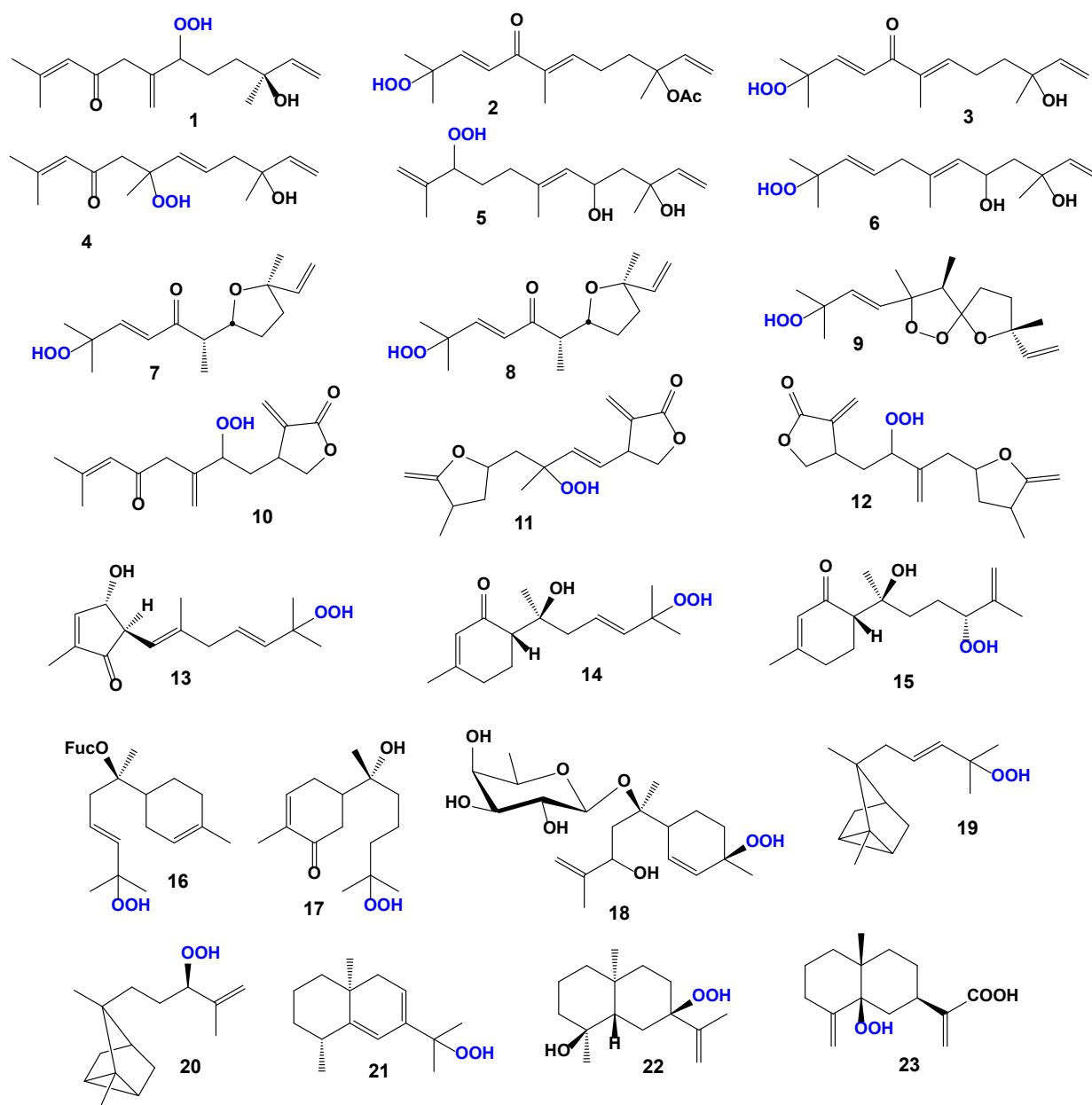


Figure 1. Bioactive sesquiterpene hydroperoxides derived from plants

The eudesmene-type sesquiterpene peroxide called kandenol C (24, structure are shown in Figure 2, and activity is shown in Table 2) produced by *Streptomyces* sp. derived from the mangrove plant *Kandelia candel* [60]. The aerial parts of the flowering plants in the family Asteraceae, *Inula japonica* contained eudesmane sesquiterpenoid (25) [61]. Hydroperoxide of dihydroartemisinic acid (26) was isolated from the plant *Artemisia annua* (Wallaart et al., 1999), and compound (27) was isolated from leaves of *Cacalia tangutica* [62], and the Mexican tree *Robinsonia gerberifolia* afforded hydroperoxide (28) [63]. Hydroperoxyeudesmane cinnamate (29) and compound (39) were found in extracts of *Brintonia discoidea* [64], and *Verbesina subcordata* [65].

Series of eudesmene hydroperoxides (30-35) have been found and isolated from *Epilobium divericatum* [66], *E. mexicana* [67], *Pluchea arguta* [68], *P. symphytifolia* [69], and *P. quitoc* [70]. Hydroperoxide

(36) was isolated as an unstable oil from *Artemisia herba-alba* subsp. *herba-alba* and *Ursinia tenuifolia* [71], and *Artemisia barrelieri* [72,73]. Peroxide (37) was isolated from the aerial parts of *Chrysanthemum lavandulifolium* [74], and germacranolide (38) was detected in the leaves of *Artemisia ludoviciana* [75]. A germacranolide hydroperoxide (40) was identified from the leaves of *Mulgedium tataricum* [76], and the eudesmanolide (41) has been isolated from *Atractylodes macrocephala* [77].

Sesquiterpene lactone called tanaparthin α -peroxide (42) was discovered in the *Tanacetum parthenium* [78,79], and more recently found in *Achillea nobilis* [80]. The 8 β ,12-guaianolide hydroperoxide (43) was obtained from *Geigeria plumose* [81], compound (44) was recovered from *Xanthium pungens* [82], and α -peroxyachifolide (45) [83]. A hydroperoxysesquiterpene lactone called crispolide (46) was isolated from the aerial parts of *Tanacetum vulgare* var. *crispum*

Table 1. Predicted biological activity of sesquiterpenoid hydroperoxides

No.	Predicted biological activity, (Pa)*
1	Antiulcerative (0,861); Cell adhesion molecule inhibitor (0,811); Hypolipemic (0,744); Antineoplastic (0,711) Antifungal (0,680); Apoptosis agonist (0,645); Antiprotozoal (0,613); Antiinflammatory (0,595); Immunosuppressant (0,575)
2	Antineoplastic (0,877); Apoptosis agonist (0,786); Antiprotozoal (Plasmodium) (0,653); Cell adhesion molecule inhibitor (0,646) Antipsoriatic (0,635); Antieczematic (0,601); Antiulcerative (0,600); Antiinflammatory (0,527)
3	Cell adhesion molecule inhibitor (0,901); Antineoplastic (0,896); Apoptosis agonist (0,778); Antiprotozoal (Plasmodium) (0,710) Antipsoriatic (0,662); Antiulcerative (0,651); Antieczematic (0,627); Antiinflammatory (0,615); Hepatic disorders treatment (0,565)
4	Cell adhesion molecule inhibitor (0,873); Antineoplastic (0,826); Antiulcerative (0,789); Hepatic disorders treatment (0,741) Apoptosis agonist (0,696); Antieczematic (0,684); Antiprotozoal (0,676); Antiinflammatory (0,636); Immunosuppressant (0,621)
5	Antiulcerative (0,860); Cell adhesion molecule inhibitor (0,824); Hypolipemic (0,728); Antineoplastic (0,700) Antiinflammatory (0,664); Antifungal (0,619); Gastric antisecretory (0,542); Antiprotozoal (Plasmodium) (0,532)
6	Cell adhesion molecule inhibitor (0,874); Antineoplastic (0,863); Antiinflammatory (0,728); Antiulcerative (0,685) Antieczematic (0,646); Antipsoriatic (0,624); Hypolipemic (0,588); Antifungal (0,562); Apoptosis agonist (0,561)
7	Antineoplastic (0,897); Antimetastatic (0,651); Antiprotozoal (0,641); Antipsoriatic (0,598); Hypolipemic (0,582)
8	Antineoplastic (0,897); Antimetastatic (0,651); Antiprotozoal (0,641); Antipsoriatic (0,598); Hypolipemic (0,582)
9	Antiprotozoal (Plasmodium) (0,914); Antineoplastic (0,840); Hypolipemic (0,693); Apoptosis agonist (0,576)
10	Apoptosis agonist (0,797); Antieczematic (0,799); Antineoplastic (0,773); Antifungal (0,624); Antiulcerative (0,615) Genital warts treatment (0,630); Immunosuppressant (0,602); Hypolipemic (0,573)
11	Antieczematic (0,890); Antineoplastic (0,880); Apoptosis agonist (0,792); Genital warts treatment (0,682) Angiogenesis stimulant (0,672); Antipsoriatic (0,645); Immunosuppressant (0,604); Antifungal (0,539); Hypolipemic (0,512)
12	Antieczematic (0,883); Antineoplastic (0,810); Apoptosis agonist (0,704); Genital warts treatment (0,675)
13	Antineoplastic (0,882); Antieczematic (0,682); Immunosuppressant (0,675); Carminative (0,620); Hypolipemic (0,610) Apoptosis agonist (0,575); Antiulcerative (0,541); Antiinflammatory (0,538)
14	Antieczematic (0,827); Antineoplastic (0,804); Immunosuppressant (0,619); Antipsoriatic (0,614); Apoptosis agonist (0,565)
15	Antiulcerative (0,850); Antieczematic (0,751); Antineoplastic (0,710); Immunosuppressant (0,689); Apoptosis agonist (0,638)
16	Antineoplastic (0,886); Antiulcerative (0,859); Apoptosis agonist (0,796); Antimetastatic (0,738); Antieczematic (0,738) Vasoprotector (0,713); Respiratory analeptic (0,682); Antiinflammatory (0,682); Anthelmintic (0,666); Hepatic disorders treatment (0,646); Antithrombotic (0,634); Antioxidant (0,618); Antipsoriatic (0,578); Dementia treatment (0,552); Antifungal (0,545)
17	Antiulcerative (0,798); Antineoplastic (0,731); Carminative (0,657); Immunosuppressant (0,654); Hypolipemic (0,594)
18	Antiinflammatory (0,895); Antineoplastic (0,877); Antiulcerative (0,761); Antimetastatic (0,726); Antifungal (0,706) Apoptosis agonist (0,660); Antibacterial (0,614); Antioxidant (0,610); Antithrombotic (0,562) Proliferative diseases treatment (0,552); Antiprotozoal (Plasmodium) (0,540)
19	Renin release stimulant (0,874); Antineoplastic (0,766); Allergic conjunctivitis treatment (0,638); Nitric oxide scavenger (0,623)
20	Hypolipemic (0,614); Antieczematic (0,566); Allergic conjunctivitis treatment (0,553); Antiulcerative (0,528)
21	Antineoplastic (0,710); Immunosuppressant (0,650); Hypolipemic (0,621); Dermatologic (0,606); Antieczematic (0,582) Antiinflammatory (0,557); Apoptosis agonist (0,509); Prostate disorders treatment (0,500)
22	Antineoplastic (0,865); Immunosuppressant (0,734); Antieczematic (0,709); Antidiabetic symptomatic (0,707) Ovulation inhibitor (0,594); Antiprotozoal (Plasmodium) (0,591); Prostate disorders treatment (0,570); Antiinflammatory (0,534)
23	Antieczematic (0,888); Antineoplastic (0,784); Immunosuppressant (0,697); Apoptosis agonist (0,641); Antipsoriatic (0,577) Ovulation inhibitor (0,544); Chemoprotective (0,516); Erythropoiesis stimulant (0,516)

*Only activities with Pa > 0.5 are shown

and from two *T. vulgare* chemotypes [84]. The 6 α ,12-germacranolide (47) was found in the leaves of *Artemisia herba-alba* [42], and peroxycostunolide (48) was detected in *Tanacetum argenteum* [85]. Highly oxygenated sesquiterpene lactone (49) was isolated from *Centaurea hermannii* [86], and guaianolide (50) was found in *Anthemis carpatica* [87].

Sesquiterpene endoperoxides

Endoperoxy cuparene-type sesquiterpenoids (51–53, structures are shown in Figure 3, and activity is shown in Table 3) were identified from the Japanese liverwort *Jungermannia infusca* [88,89]. The chamigranes called merulin B (54) and C (55) have been found in an extract of the culture broth of a Thai mangrove-derived fungus [90,91]. Sesquiterpenoid called okundoperoxide (56) with antiplasmodial activity was detected in extracts of the plants from the family Cyperaceae,

Scleria striatinux [92]. Two muurolane sesquiterpene endoperoxides, 1,4-peroxymurol-5-ene (57) and 1,4-peroxy-5-hydroxy-murol-6-ene (58) have been obtained from *Illicium tsangii* (family Schisandraceae) [52–54]. The hydroperoxide called schisansphene A (59) was isolated from the plant *Schisandra sphenanthera* known as magnolia berry [93].

Highly oxygenated sesquiterpene (+)-muurolan-4,7-peroxide (60) was found in the essential oil of the liverwort *Plagiochila asplenoides* [94], and two sesquiterpene endoperoxides (61 and 62) were isolated from the aerial parts of the invasive plant *Eupatorium adenophorum* [95,96]. Unusual endoperoxide (63) was detected in the *Ligularia veitchiana* [97], compound (64) was isolated from the leaves of *Eupatorium adenophorum* [98], and metabolite (65) was found in extracts of the *Xylopija emarginata* [58]. The aerial parts of *Montanoa hibiscifolia* afforded rare endoperoxide (66) [99].

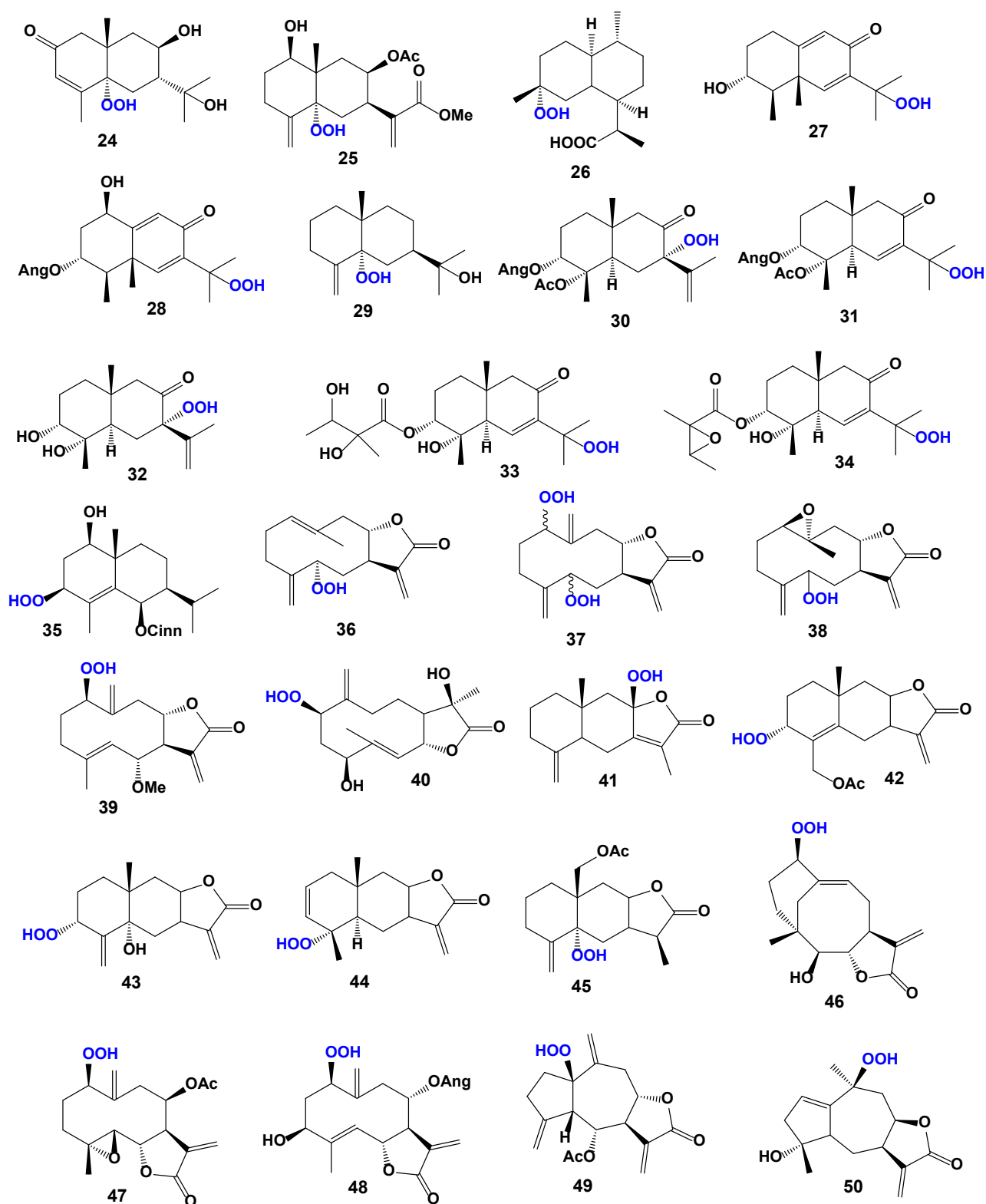


Figure 2. Structures of sesquiterpene hydroperoxides derived from plants

Table 2. Predicted biological activity of sesquiterpenoid hydroperoxides

No.	Predicted biological activity, (Pa)*
24	Antineoplastic (0,829); Immunosuppressant (0,725); Antieczematic (0,690); Allergic conjunctivitis treatment (0,548) Genital warts treatment (0,538); Dermatologic (0,535); Antiinflammatory (0,506)
25	Antieczematic (0,817); Antineoplastic (0,805); Immunosuppressant (0,742); Antiinflammatory (0,699); Apoptosis agonist (0,625) Hepatoprotectant (0,596); Antifungal (0,538); Antisecretoric (0,522); Antipsoriatic (0,519); Ovulation inhibitor (0,513)
26	Antiprotozoal (Plasmodium) (0,785); Antineoplastic (0,770); Antieczematic (0,726); Immunosuppressant (0,705) Antiinflammatory (0,703); Fibrinolytic (0,611); Prostate disorders treatment (0,606); Antiseborrheic (0,559)
27	Antineoplastic (0,788); Antieczematic (0,723); Antiseborrheic (0,706); Vasoprotector (0,681); Immunosuppressant (0,673) Antiinflammatory (0,621); Ovulation inhibitor (0,606); Hypolipemic (0,592); Alopecia treatment (0,544); Apoptosis agonist (0,544) Genital warts treatment (0,589); Antipruritic, allergic (0,516); Endometriosis treatment (0,511); Antinephrotoxic (0,506)
28	Antineoplastic (0,857); Apoptosis agonist (0,697); Antiinflammatory (0,675); Immunosuppressant (0,663); Hypolipemic (0,629)
29	Antieczematic (0,879); Antineoplastic (0,760); Immunosuppressant (0,736); Antiprotozoal (Plasmodium) (0,653) Antipsoriatic (0,562); Ovulation inhibitor (0,555); Prostate disorders treatment (0,543); Respiratory analeptic (0,523)
30	Antineoplastic (0,904); Apoptosis agonist (0,738); Immunosuppressant (0,734); Antiinflammatory (0,721); Antifungal (0,716) Antieczematic (0,649); Hepatoprotectant (0,603); Cytostatic (0,562); Antibacterial (0,538); Antiprotozoal (Plasmodium) (0,538)
31	Antineoplastic (0,821); Antiinflammatory (0,714); Apoptosis agonist (0,664); Antifungal (0,650); Hypolipemic (0,643) Immunosuppressant (0,614); Cytostatic (0,580); Hepatoprotectant (0,578); Dermatologic (0,557); Antibacterial (0,550)
32	Antineoplastic (0,885); Immunosuppressant (0,740); Antieczematic (0,731); Antifungal (0,601); Antiinflammatory (0,567) Antidiabetic (0,560); Apoptosis agonist (0,556); Antiprotozoal (Plasmodium) (0,554); Erythropoiesis stimulant (0,547)
33	Antineoplastic (0,736); Hypolipemic (0,660); Dermatologic (0,616); Immunosuppressant (0,526); Cholesterol antagonist (0,523)
34	Renin release stimulant (0,756); Antineoplastic (0,677); Dermatologic (0,624); General pump inhibitor (0,550)
35	Antineoplastic (0,857); Carminative (0,725); Antieczematic (0,714); Antiprotozoal (Plasmodium) (0,695); Antileukemic (0,622) Immunosuppressant (0,600); Antipruritic, allergic (0,591); Antimitotic (0,572); Antipsoriatic (0,544)
36	Antineoplastic (0,900); Antieczematic (0,891); Apoptosis agonist (0,831); Antiprotozoal (Plasmodium) (0,827) Antiinflammatory (0,705); Antileukemic (0,649); Immunosuppressant (0,629); Cytostatic (0,581); Antimetastatic (0,580)
37	Antineoplastic (0,918); Antieczematic (0,891); Antiprotozoal (Plasmodium) (0,868); Apoptosis agonist (0,841) Antiinflammatory (0,715); Antileukemic (0,660); Immunosuppressant (0,631); Antimetastatic (0,579); Cytostatic (0,512)
38	Antineoplastic (0,925); Antiprotozoal (Plasmodium) (0,855); Antieczematic (0,835); Apoptosis agonist (0,771) Antiinflammatory (0,709); Antimetastatic (0,697); Cytostatic (0,692); Immunosuppressant (0,683); Antileukemic (0,656)
39	Apoptosis agonist (0,906); Antineoplastic (0,905); Antieczematic (0,904); Antiprotozoal (Plasmodium) (0,775) Cytostatic (0,766); Antileukemic (0,720); Immunosuppressant (0,680); Antiinflammatory (0,596); Antimetastatic (0,556)
40	Antineoplastic (0,918); Antieczematic (0,897); Apoptosis agonist (0,810); Antiprotozoal (Plasmodium) (0,744) Immunosuppressant (0,712); Antipsoriatic (0,682); Antileukemic (0,668); Antiinflammatory (0,627); Cytostatic (0,622) Antifungal (0,598); Genital warts treatment (0,589); Antibacterial (0,527); Bone diseases treatment (0,511)
41	Antieczematic (0,940); Antineoplastic (0,896); Antipsoriatic (0,701); Immunosuppressant (0,694); Antiprotozoal (Plasmodium) (0,679); Apoptosis agonist (0,642); Antiosteoporotic (0,628); Ovulation inhibitor (0,579); Prostate disorders treatment (0,576)
42	Antineoplastic (0,862); Antieczematic (0,845); Apoptosis agonist (0,790); Antiprotozoal (Plasmodium) (0,714) Antiinflammatory (0,709); Immunosuppressant (0,673); Cytostatic (0,631); Antifungal (0,508); Antibacterial (0,501)
43	Antieczematic (0,856); Antineoplastic (0,819); Antiprotozoal (Plasmodium) (0,737); Apoptosis agonist (0,693) Immunosuppressant (0,607); Antiinflammatory (0,603); Cytostatic (0,582); Antimetastatic (0,533)
44	Antineoplastic (0,891); Antieczematic (0,822); Apoptosis agonist (0,779); Antiinflammatory (0,761); Immunosuppressant (0,698) Antifungal (0,667); Antiprotozoal (Plasmodium) (0,659); Antileukemic (0,526); Dermatologic (0,526)
45	Antieczematic (0,838); Antineoplastic (0,829); Antiprotozoal (Plasmodium) (0,749); Immunosuppressant (0,726) Cytostatic (0,724); Antiinflammatory (0,710); Antiulcerative (0,662); Apoptosis agonist (0,607); Antimetastatic (0,603) Antifungal (0,585); Antileukemic (0,527); Antihelminthic (0,510); Antipsoriatic (0,507)
46	Antineoplastic (0,939); Antieczematic (0,863); Antiinflammatory (0,804); Antimitotic (0,776); Immunosuppressant (0,655) Antiprotozoal (Plasmodium) (0,650); Apoptosis agonist (0,612); Genital warts treatment (0,600); Prostate disorders treatment (0,570)
47	Antineoplastic (0,951); Cytostatic (0,896); Antieczematic (0,881); Apoptosis agonist (0,880); Antiprotozoal (Plasmodium) (0,845) Antileukemic (0,829); Immunosuppressant (0,726); Antiinflammatory (0,720); Antimetastatic (0,665); Antiparasitic (0,655) Antipsoriatic (0,652); Antifungal (0,596); Antibacterial (0,590); Prostate cancer treatment (0,541)
48	Antineoplastic (0,945); Antieczematic (0,919); Apoptosis agonist (0,915); Cytostatic (0,904); Antileukemic (0,796) Antiinflammatory (0,778); Antiprotozoal (Plasmodium) (0,772); Antifungal (0,761); Antiparasitic (0,749); Antipsoriatic (0,726) Immunosuppressant (0,699); Antibacterial (0,689); DNA synthesis inhibitor (0,503)
49	Antineoplastic (0,955); Apoptosis agonist (0,885); Antieczematic (0,843); Cytostatic (0,723); Antiprotozoal (Plasmodium) (0,718) Immunosuppressant (0,714); Antiinflammatory (0,710); Antimitotic (0,684); Antileukemic (0,582); Antifungal (0,521)
50	Antineoplastic (0,903); Antieczematic (0,798); Antiinflammatory (0,711); Immunosuppressant (0,644); Antifungal (0,632) Antiprotozoal (Plasmodium) (0,591); Apoptosis agonist (0,585); Cytostatic (0,527)

*Only activities with Pa > 0.5 are shown

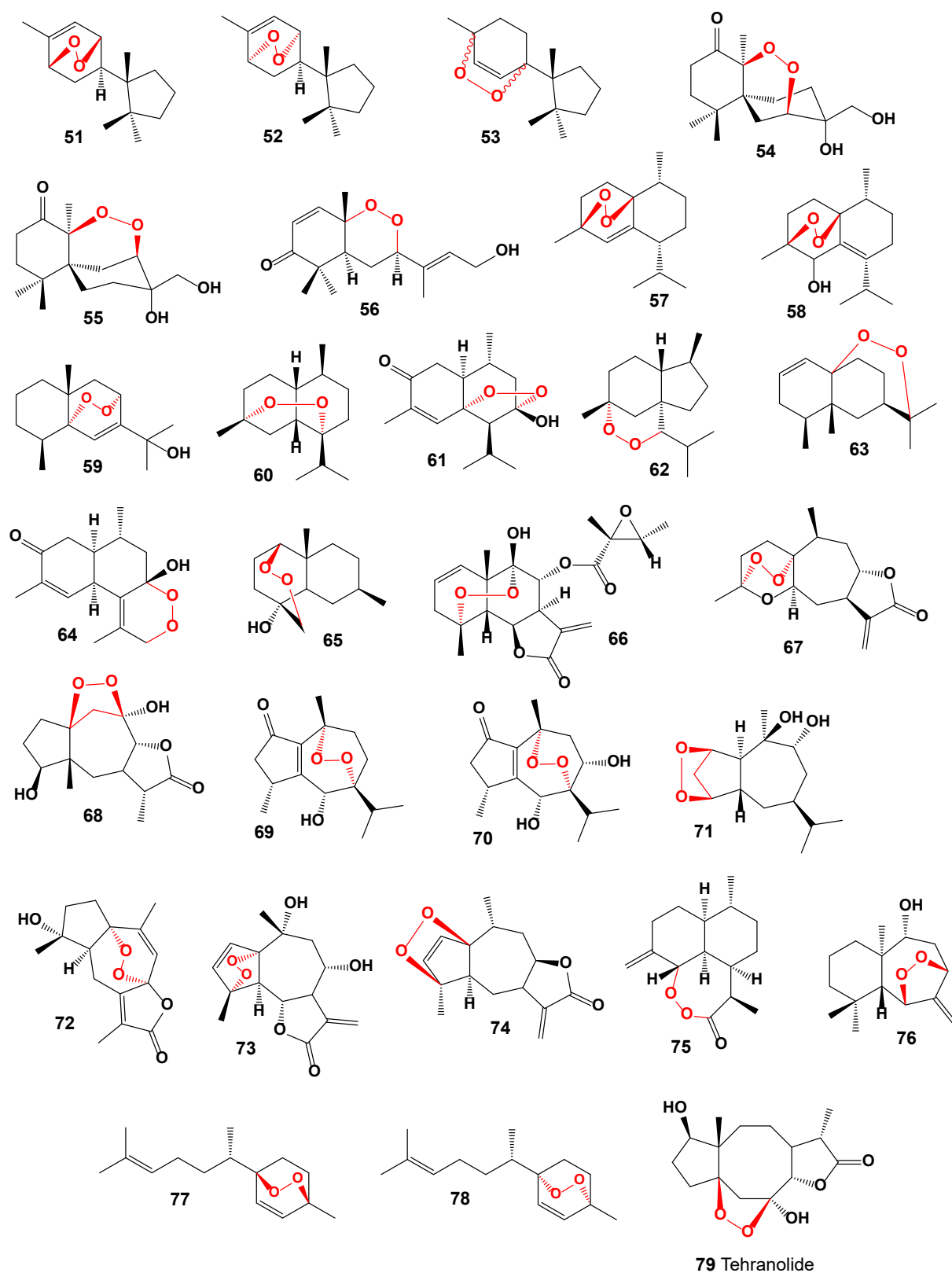


Figure 3. Bioactive sesquiterpene endoperoxides derived from plants and fungal endophytes

Table 3. Predicted biological activity of sesquiterpenoid endoperoxides

No.	Predicted biological activity, (Pa)*
51	Antiinflammatory (0,958); Antiprotozoal (Plasmodium) (0,936); Antineoplastic (0,932); Antieczematic (0,634) Antifungal (Candida) (0,630); Apoptosis agonist (0,617); Cardiovascular analeptic (0,557); Gynecological disorders treatment (0,509)
52	Antiinflammatory (0,958); Antiprotozoal (Plasmodium) (0,936); Antineoplastic (0,932); Antieczematic (0,634) Antifungal (Candida) (0,630); Apoptosis agonist (0,617); Cardiovascular analeptic (0,557)
53	Antiprotozoal (Plasmodium) (0,954); Apoptosis agonist (0,910); Antineoplastic (0,768); Antimetastatic (0,587) Antiparasitic (0,553); Antidyskinetic (0,547); Dermatologic (0,523); Atherosclerosis treatment (0,520); Ovulation inhibitor (0,517)
54	Antiprotozoal (Plasmodium) (0,928); Antineoplastic (0,681); Antiinflammatory (0,544); Genital warts treatment (0,516)
55	Antiprotozoal (Plasmodium) (0,928); Antineoplastic (0,681); Antiinflammatory (0,544); Genital warts treatment (0,516)
56	Antiprotozoal (Plasmodium) (0,951); Antineoplastic (0,730); Antieczematic (0,659); Antifungal (0,500)
57	Antiprotozoal (Plasmodium) (0,908); Carminative (0,788); Antineoplastic (0,714); Antieczematic (0,587); Antimetastatic (0,584) Antiparasitic (0,565); Antiinflammatory (0,540); Antiviral (Arbovirus) (0,524); Antidyskinetic (0,517); Antihelmintic (0,514)
58	Antiinflammatory (0,934); Antiprotozoal (Plasmodium) (0,879); Antineoplastic (0,866); Antieczematic (0,775) Antiparasitic (0,649); Antimetastatic (0,623); Antihelmintic (0,609); Fibrinolytic (0,582); Genital warts treatment (0,571)
59	Antiinflammatory (0,945); Antiprotozoal (Plasmodium) (0,916); Antineoplastic (0,854); Antieczematic (0,700) Cardiovascular analeptic (0,651); Antifungal (0,544); Dementia treatment (0,540); Antiseborrheic (0,514); Antinephrotoxic (0,513)
60	Antiprotozoal (Plasmodium) (0,965); Antineoplastic (0,792); Antieczematic (0,665); Carminative (0,652); Antimetastatic (0,584) Antiparasitic (0,576); Dermatologic (0,537); Antileukemic (0,519); Ovulation inhibitor (0,518); Antinephrotoxic (0,503)
61	Antiprotozoal (Plasmodium) (0,954); Carminative (0,832); Antieczematic (0,794); Antischistosomal (0,566); Apoptosis agonist (0,565); Antifungal (Cryptococcus) (0,549); Allergic conjunctivitis treatment (0,547); Antifungal (0,533)
62	Antiprotozoal (Plasmodium) (0,956); Antieczematic (0,700); Antineoplastic (0,670); Antifungal (0,593); Antimetastatic (0,587) Antiparasitic (0,574); Analgesic (0,541); Antinephrotoxic (0,520); Carminative (0,514); Antibacterial (0,510)
63	Antiprotozoal (Plasmodium) (0,964); Apoptosis agonist (0,862); Antineoplastic (0,694); Antiseborrheic (0,576)
64	Antiprotozoal (Plasmodium) (0,945); Antieczematic (0,715); Carminative (0,599); Antineoplastic (sarcoma) (0,529)
65	Antiprotozoal (Plasmodium) (0,881); Antieczematic (0,734); Immunosuppressant (0,705); Cardiovascular analeptic (0,687) Antipruritic (0,644); Antidyskinetic (0,628); Antifungal (0,603); Antineoplastic (0,599); Antinephrotoxic (0,598) Spasmodic, urinary (0,576); Dementia treatment (0,570); Antiseborrheic (0,545); Vasoprotector (0,536)
66	Antiprotozoal (Plasmodium) (0,884); Antineoplastic (0,862); Antieczematic (0,861); Apoptosis agonist (0,795) Antiinflammatory (0,679); Antiparasitic (0,672); Cytostatic (0,667); Antifungal (0,565); Antileukemic (0,539)
67	Antiprotozoal (Plasmodium) (0,967); Antineoplastic (0,911); Apoptosis agonist (0,883); Antieczematic (0,836) Antifungal (0,812); Antiparasitic (0,811); Antiprotozoal (Leishmania) (0,731); Antiinflammatory (0,725); Immunosuppressant (0,675) Antischistosomal (0,668); Antibacterial (0,667); Antihelmintic (0,664); DNA synthesis inhibitor (0,652)
68	Antiprotozoal (Plasmodium) (0,925); Antineoplastic (0,914); Antieczematic (0,851); Cardiovascular analeptic (0,775) Antiparasitic (0,741); Antinephrotoxic (0,715); Antihelmintic (0,702); Antiinflammatory (0,702); Immunosuppressant (0,667); Genital warts treatment (0,660); Antiviral (Arbovirus) (0,641); Cytostatic (0,616); Dementia treatment (0,539)
69	Analgesic (0,883); Carminative (0,860); Antineoplastic (0,787); Antiprotozoal (Plasmodium) (0,739); Antieczematic (0,678) Antiparasitic (0,662); Antihelmintic (0,627); Antiseborrheic (0,617); Genital warts treatment (0,600); Antimetastatic (0,591)
70	Antineoplastic (0,855); Analgesic (0,843); Carminative (0,841); Antiprotozoal (Plasmodium) (0,739); Antieczematic (0,654) Antiinflammatory (0,648); Prostate cancer treatment (0,641); Apoptosis agonist (0,594); Genital warts treatment (0,583)
71	Antiprotozoal (Plasmodium) (0,917); Antineoplastic (0,797); Antieczematic (0,768); Carminative (0,724); Antiinflammatory (0,697) Prostate cancer treatment (0,650); Antifungal (0,639); Immunosuppressant (0,609); Genital warts treatment (0,583)
72	Antiprotozoal (Plasmodium) (0,889); Antineoplastic (0,769); Antieczematic (0,651); Angiogenesis stimulant (0,644) Allergic conjunctivitis treatment (0,574); Antibacterial (0,542); Antifungal (0,528); Ovulation inhibitor (0,522)
73	Antiprotozoal (Plasmodium) (0,936); Antineoplastic (0,912); Apoptosis agonist (0,890); Cytostatic (0,870); Antieczematic (0,831) Antiparasitic (0,774); Antiinflammatory (0,770); Antifungal (0,687); Chemopreventive (0,671); Antibacterial (0,656)
74	Antiprotozoal (Plasmodium) (0,939); Antineoplastic (0,898); Antieczematic (0,825); Apoptosis agonist (0,741); Antiparasitic (0,716) Antiinflammatory (0,690); Antifungal (0,646); Angiogenesis inhibitor (0,609); Antibacterial (0,576); Antihelmintic (0,558)
75	Antiprotozoal (Plasmodium) (0,933); Antieczematic (0,919); Antineoplastic (0,885); Antiinflammatory (0,713) Antifungal (0,690); Cardiovascular analeptic (0,657); Immunosuppressant (0,637); Ovulation inhibitor (0,636) Antipsoriatic (0,630); Prostate disorders treatment (0,588); Antinephrotoxic (0,579); Antimetastatic (0,568)
76	Antiinflammatory (0,949); Antineoplastic (0,946); Antieczematic (0,896); Apoptosis agonist (0,782); Antiprotozoal (Plasmodium) (0,752); Antipsoriatic (0,678); Alopecia treatment (0,665); Respiratory analeptic (0,643); Neuroprotector (0,638) Hepatoprotectant (0,632); Immunosuppressant (0,608); Ovulation inhibitor (0,602); Dementia treatment (0,533)
77	Antiprotozoal (Plasmodium) (0,842); Antihelmintic (0,784); Antiparasitic (0,783); Antieczematic (0,709); Antiviral (Arbovirus) (0,645); Antimetastatic (0,628); Hypolipemic (0,603); Antifungal (0,533); Antineoplastic (0,528)
78	Antiprotozoal (Plasmodium) (0,842); Antihelmintic (0,784); Antiparasitic (0,783); Antieczematic (0,709); Antiviral (Arbovirus) (0,645); Antimetastatic (0,628); Hypolipemic (0,603); Antifungal (0,533); Antineoplastic (0,528)
79	Antiprotozoal (Plasmodium) (0,922); Antineoplastic (0,917); Cardiovascular analeptic (0,895); Antieczematic (0,869) Antiparasitic (0,746); Antiinflammatory (0,726); Antihelmintic (0,696); Antinephrotoxic (0,695); Dementia treatment (0,541)

*Only activities with Pa > 0.5 are shown

The xanthane-type sesquiterpenoid, 4 β ,5 β -epoxyxanthatin-1 α ,4 α -endoperoxide (67) was found in the aerial parts of *Xanthium strumarium* [100], and sesquiterpene lactone (68) was detected in the extract of the aerial parts of *Artemisia diffusa* [101]. An antimalarial guaiane endoperoxide, nardoperoxide (69) and related endoperoxide (70) were isolated from the roots of *Nardostachys chinensis* [102,103], and the sesquiterpene peroxide (71) has been found from the aerial parts of *Croton arboreus* [104]. Endoperoxide, 1 α ,8 α -epidioxy-4 α -hydroxy-5 α H-guai-7(11),9-dien-12,8-olide (72) was isolated from *Curcuma wenyujin* with anti-influenza viral activity [105].

The aerial parts of *Achillea setacea* afforded endoperoxide (73) [106]. The flowering plant from the sunflower family, *Pulicaria undulata* contained sesquiterpene peroxy lactone (74) [107]. *Artemisia annua* afforded a rare seven-membered endoperoxide lactone arteannuin H (75) [108,109], and allohimachalane peroxide (76) has been obtained from *Illicium tsangii* [52-54].

Two diastereoisomers of a sesquiterpene endoperoxide 3,6-epidioxy-1,10-bisaboladiene (77 and 78) were obtained from the both essential oil and dichloromethane extract of the aerial parts of *Senecio ventanensis* [110].

An unusual sesquiterpene lactone with endoperoxide group, called tehranolid (79) with strong antimalarial activity has been discovered in many Iranian *Artemisia* species: *A. aucheri*, *A. austriaca*, *A. biennis*, *A. campestris*, *A. deserti*, *A. diffusa*, *A. gypsacea*, *A. haussknechtii*, *A. kermanensis*, *A. kopetdaghensis*, *A. kulbadica*, *A. oliveriana*, *A. persica*, *A. santolina*, *A. sieberi*, *A. tschernieviana*, *A. ciniformis*, *A. incana*, *A. turanica* and *A. tournefortiana* [111].

Conclusion

The presented review is devoted to a rare group of sesquiterpenoid peroxides, which are found in various parts of plants or fungal endophytes isolated from plants are produced. This group contains hydroperoxides and endoperoxides which demonstrate a wide range of biological activities. So, hydroperoxides show predominantly antitumor and antiulcer activity, and antiprotozoal and anti-inflammatory activities are characteristic for endoperoxides.

Conflicts of interest

We wish to confirm that there are no known conflicts of interest associated with this publication and there has been no significant financial support for this work that could have influenced its outcome.

References

- Fraga BM (2013) Natural sesquiterpenoids. *Nat Prod Rep* 30: 1226-1264. [Crossref]
- Fraga BM (2012) Natural sesquiterpenoids. *Nat Prod Rep* 29: 1334-1366. [Crossref]
- Sharma A, Bajpai VK, Shukla S (2013) Sesquiterpenes and Cytotoxicity. In: Ramawat K, Mérillon JM. (Eds) *Natural Products*. Springer, Berlin, Heidelberg.
- Qu Z, Bendena WG, Tobe SS, Hui JHL (2018) Juvenile hormone and sesquiterpenoids in arthropods: Biosynthesis, signaling, and role of MicroRNA. *J Steroid Biochem Mol Biol* 184: 69-76. [Crossref]
- Li D, Wang KW (2016) Natural new sesquiterpenes: Structural diversity and bioactivity. *Current organic chemistry* 20: 994-1042.
- Chadwick M, Trewin H, Gawthrop F, Wagstaff C (2013) Sesquiterpenoids lactones: benefits to plants and people. *International Journal of Molecular Science* 14: 12780-12805.
- Quintana J, Estévez F (2018) Recent advances on cytotoxic sesquiterpene lactones. *Curr Pharm Des* 24: 4355-4361. [Crossref]
- Castro ES, Alves A, Livia A, Lobo J, Felipe R, et al. (2017) Antileukemic properties of sesquiterpene lactones: A systematic review. *Anti-Cancer Agents in Medicinal Chemistry* 18: 323-334.
- Muraleedharan KM, Avery MA (2009) Progress in the development of peroxide-based anti-parasitic agents. *Drug Discov Today* 14: 793-803. [Crossref]
- Jefford CW (2007) New developments in synthetic peroxidic drugs as artemisinin mimics. *Drug Discovery Today* 12: 487-495.
- Mouthé Happi G, Tchaleu Ngadjui B, Green IR, Fogue Kouam S (2018) Phytochemistry and pharmacology of the genus *Entandrophragma* over the 50 years from 1967 to 2018: a 'golden' overview. *J Pharm Pharmacol* 70: 1431-1460. [Crossref]
- Shang ZP, Wang F, Zhang JY, Wang ZJ, Lu JQ, et al. (2017) The genus *Liriope*: Phytochemistry and pharmacology. *Chin J Nat Med* 15: 801-815. [Crossref]
- Wang AR, Song HC, An HM, Huang Q, Luo X, et al. (2015) Secondary metabolites of plants from the genus *chloranthus*: chemistry and biological activities. *Chemistry and Biodiversity* 12:451-473.
- Ghader B, Azadeh A, Sina A, Yusof R, Shiva GGA (2018) Application of sesquiterpene lactone: A new promising way for cancer therapy based on anticancer activity. *Biomedicine and Pharmacotherapy* 106: 239-246.
- Hussain H, Al-Harrasi A, Abbas G, Rehman NU, Mabood F, et al. (2013) The genus *Pluchea*: phytochemistry, traditional uses, and biological activities. *Chemistry and Biodiversity* 10:1944-1971.
- Dembitsky VM (2004) Chemistry and biodiversity of the biologically active natural glycosides. *Chem Biodivers* 1: 673-781. [Crossref]
- Hanson JR (2009) The biosynthesis of some sesquiterpenoids. *Pure and Applied Chemistry* 53: 1155-1162.
- Wu Q, Sun J, Chen J, Zhang H, Guo YW, et al. (2018) Terpenoids from marine soft coral of the genus *Lemnalia*: Chemistry and biological activities. *Marine Drugs* 16: 320.
- Nouzova M, Rivera-Pérez C, Noriega FG (2018) Omics approaches to study juvenile hormone synthesis. *Curr Opin Insect Sci* 29: 49-55. [Crossref]
- Rachel L, Yamthe T, Appiah-Opong R, Valere P, Fokou T, et al. (2017) Marine algae as source of novel antileishmanial. *Drugs: A Review. Marine Drugs* 15: 323.
- Falkenberg M, Nakano E, Zambotti-Villela L, Zatelli GA, Philippus AC, et al. (2019) Bioactive compounds against neglected diseases isolated from macroalgae: a review. *Journal of Applied Phycology* 31: 797-823.
- Chen HP, Liu JK (2017) Secondary metabolites from higher fungi. In: Kinghorn A, Falk H, Gibbons S, Kobayashi J. (Eds) *Progress in the Chemistry of Organic Natural Products Vol. 106*, Springer, Cham.
- Kramer R, Abraham WR (2012) Volatile sesquiterpenes from fungi: what are they good for? *Phytochemistry Reviews* 11: 15-37.
- Yamada Y, Kuzuyama T, Komatsu M, Shin-Ya K, Omura S, et al. (2015) Terpene synthases are widely distributed in bacteria. *Proc Natl Acad Sci U S A* 112: 857-862. [Crossref]
- Dembitsky VM (2008) Bioactive peroxides as potential therapeutic agents. *European Journal of Medicinal Chemistry* 43: 223-251.
- Dembitsky V, Shkrob I, Hanus LO (2008) Ascaridole and related peroxides from the genus *Chenopodium*. *Biomed Pap Med Fac Univ Palacky Olomouc Czech Repub.* 152: 209-215. [Crossref]
- Dembitsky VM, Glorizova TA, Poroikov VV (2007) Natural peroxy anticancer agents. *Mini Reviews in Medicinal Chemistry* 7: 571-589. [Crossref]
- Dembitsky VM (2015) Astonishing diversity of natural peroxides as potential therapeutic agents. *J Mol Genet Med* 9: 163.
- Dembitsky VM (2015) Bioactive fungal endoperoxides. *Med Mycology* 1: 1-7.
- Savidov N, Glorizova TA, Poroikov VV, Dembitsky VM (2018) Highly oxygenated isoprenoid lipids derived from fungi and fungal endophytes: Origin and biological activities. *Steroids* 140: 114-124. [Crossref]
- Vil VA, Glorizova TA, Poroikov VV, Terent'ev AO, Savidov N, et al. (2018) Peroxy steroids derived from plant and fungi and their biological activities. *Appl Microbiol Biotechnol* 102: 7657-7667. [Crossref]
- Dembitsky VM, Tolstikov AG, Tolstikov GA (2003) Natural halogenated non-terpene C15-acetogenins of sea organisms. *Chemistry for Sustainable Development* 11: 329-339.

33. Filimonov DA, Lagunin AA, Glorizova TA, Rudik AV, Druzhilovskiy DS, et al. (2014) Prediction of the biological activity spectra of organic compounds using the PASS online web resource. *Chem Heterocycl Compd* 50: 444-457.
34. Filimonov DA, Druzhilovskiy DS, Lagunin AA, Glorizova TA, Rudik AV, et al. (2018) Computeraided prediction of biological activity spectra for chemical compounds: opportunities and limitations. *Biom Chem Res Method* 1: e00004.
35. Dembitsky VM, Savidov N, Glorizova TA (2018) Sulphur containing steroids: Structures and biological activities. *Vietnam J Chem* 56: 582-540.
36. Vil VA, Glorizova TA, Poroikov VV, Terent'ev AO, Savidov N, et al. (2019) Naturally occurring of α,β -diepoxy-containing compounds: origin, structures, and biological activities. *Applied Microbiology and Biotechnology* 103: 3249-3264.
37. Vil V, Terent'ev AO, Al Quntar AAA, Glorizova TA, Savidov N, et al. (2019) Oxetane-containing metabolites: origin, structures and biological activities. *Applied Microbiology and Biotechnology* 103: 2449-2467.
38. Wang GW, Qin JJ, Cheng XR, Shen YH, Shan L, et al. (2014) Inula sesquiterpenoids: structural diversity, cytotoxicity and anti-tumor activity. *Expert Opin Investig Drugs* 23: 317-345.
39. Durán-Peña MJ, Botubol Ares JM, Hanson JR, Collado IG, Hernández-Galán R (2015) Biological activity of natural sesquiterpenoids containing a gem-dimethylcyclopropane unit. *Natural Products Reports* 32: 1236-1248.
40. Liao SG, Yue JM (2016) Dimeric sesquiterpenoids. Progress in the Chemistry of Organic Natural Products. *Springer* 101: 1-112.
41. Rücker G, Manns D, Wilbert S (1993) Peroxide als Pflanzeninhaltsstoffe, 12. Mitt.: Peroxide vom Davanon-Typ aus der Eberraute (*Artemisia abrotanum*) und ihre Darstellung. *Archiv der Pharmazie* 326: 457-460.
42. Marco JA, Sanz-Cervera JF, Ocete G (1994) New germacranolides and eudesmanolides from north African *Artemisia herba-alba*. *Journal of Natural Products* 57: 939-946.
43. Hosseinzadeh L, Shokoohinia Y, Arab M, Allahyari E, Mojarra M (2019) Cytotoxic and apoptogenic sesquiterpenoids from the petroleum ether extract of *Artemisia aucheri* aerial parts. *Iranian Journal of Pharmaceutical Research* 18: 391-399.
44. Rücker G (1996) Malariawirksame Verbindungen aus Pflanzen, insbesondere Peroxide. *Pharmazie Userer Zeit* 24: 189-195.
45. Rücker G, Walter RD, Manns D, Mayer R (1991) Antimalarial activity of some natural peroxides. *Planta Medica* 57: 295-297.
46. Zhang HJ, Tan GT, Santarsiero BD, Mesecar AD, Hung NV, et al. (2003) New sesquiterpenes from *Litsea verticillata*. *Journal of Natural Products* 66: 609-615.
47. Vassilikogiannakis G, Margaros I, Montagnon T (2004) Biomimetic total synthesis of litseaverticillols B, E, I, and J and structural reassignment of litseaverticillol E. *Organic Letters* 6: 2039-2042. [Crossref]
48. Ono M, Tsuru T, Abe H, Eto M, Okawa M, et al. (2006) Bisabolane-type sesquiterpenes from the aerial parts of *Lippia dulcis*. *Journal of Natural Products* 69: 1417-1420.
49. Mikhova M, Duddeck H, Taskova R, Mitova M, Alipieva K (2004) Oxygenated bisabolane fucosides from *Carthamus lanatus* L. *Zeitschrift für Naturforschung C* 59: 244-249. [Crossref]
50. Trifunovic S, Vajs V, Juranic Z, Zizak Z, Tesevic V, et al. (2006) Cytotoxic constituents of *Achillea clavennae* from Montenegro. *Phytochemistry* 67: 887-893.
51. Taglialatela-Scafati O, Pollastro F, Cicione L, Chianese G, Bellido ML, et al. (2012) STAT-3 Inhibitory Bisabolanes from *Carthamus glaucus*. *J Nat Prod* 75: 453-458.
52. Ngo KS, Brown GD (1999) Allohimachalane, seco-allohimachalane and himachalane sesquiterpenes from *Illicium tsangii*. *Tetrahedron* 55: 759-766.
53. Ngo KS, Brown GD (1999) Santalane and isocampherenane sesquiterpenoids from *Illicium tsangii*. *Phytochemistry* 50: 1213-1219.
54. Ngo KS, Wong WT, Brown GD (1999) Murolane sesquiterpenes from *Illicium tsangii*. *Journal of Natural Products* 62: 549-556. [Crossref]
55. Shimizu Y, Imayoshi Y, Kato M, Maeda K, Iwabuchi H, et al. (2011) New eudesmane-type sesquiterpenoids and other volatile constituents from the roots of *Gynura bicolor* DC. *Flavour and Fragrance Journal* 26: 55-61.
56. Lee SO, Choi SZ, Choi SU, Kim GH, Kim Y C, et al. (2006) Cytotoxic terpene hydroperoxides from the aerial parts of *Aster spathulifolius*. *Arch Pharm Res* 29: 845-848. [Crossref]
57. Choi SZ, Lee SO, Choiand SU, Lee KR (2003) A new sesquiterpene hydroperoxide from the aerial parts of *Aster oharai*. *Archives of Pharmacol Research* 26: 521-527.
58. Moreira IC, Roque NF, Contini K, Lago JHG (2007) Sesquiterpenes and hydrocarbons from *Xylopia emarginata* (Annonaceae) fruits. *Revista Brasileira de Farmacognosia* 17: 55-62.
59. Zhu XD, Zhang QH, Kong LB, Wang F, Luo SD (2010) New hydroquinone diglycoside acyl esters and sesquiterpene and apocarotenoid from *Ecdysanthera rosea*. *Fitoterapia* 81: 906-909.
60. Ding L, Maier A, Fiebig HH, Lin WH, Peschel G, et al. (2012) Kandenols A-E, eudesmenes from an endophytic *Streptomyces* sp. of the mangrove tree *Kandelia candel*. *Journal of Natural Products* 75: 2223-2228.
61. Gong HQ, Wu QX, Liu LL, Yang JL, Wang R, et al. (2011) Sesquiterpenoids from the aerial parts of *Inula japonica*. *Helvetica Chimica Acta* 94: 1269-1274.
62. Liu ZL, Liu Q, Tian X (2007) The sesquiterpenes from *Cacalia tangutica*. *Bulletin of the Korean Society* 28: 292-302.
63. Arciniegas A, Pérez-Castorena AL, Reyes S, Contreras JL, Romo de Vivar A (2003) New oplopane and eremophilane derivatives from *Robinsonia gerberifolius*. *Journal of Natural Products* 66: 225-229.
64. Lu T, Vargas D, Fischer NH (1993) Sesquiterpenes from *Brintonia discoidea*. *Phytochemistry* 34: 737-743.
65. Jakupovic J, Ellmauer E, Jia Y, Bohlmann F, Dominguez XA, et al. (1987) Further eudesmane derivatives from *Verbesina* species. *Planta Medica* 53: 39-44.
66. Rojatk SR, Puranik VG, Tavale SS, Guru Row TN, Nagasampagi BA (1987) Eudesmane derivatives from *Epilates divericata*. *Phytochemistry* 26: 569-570.
67. Kato T, Frei B, Heinrich M, Sticher O (1996) Sesquiterpenes with antibacterial activity from *Epilates mexicana*. *Planta Medica* 62: 66-71.
68. Ahmad VU, Fizza K (1987) Arguticin, a new sesquiterpene from *Pluchea arguta*. *Justus Liebigs Annalen der Chemie* 7: 643-644.
69. Jakupovic J, Misra LN, Chau Thi TV, Bohlmann F, Castro V (1985) Cuauthemone derivatives from *Tessaria integrifolia* and *Pluchea symphytifolia*. *Phytochemistry* 24: 3053-3055.
70. Guillon GMSP, Muller AH (1996) Eudesmane derivatives from *Pluchea quitoc*. *Phytochemistry* 43:417-421.
71. Jakupovic J, Ganzer U, Pritschow P, Lenmann L, Bohlmann F, et al. (1992) Sesquiterpene lactones and other constituents from *Ursinia* species. *Phytochemistry* 31: 863-880.
72. Marco JA (1989) Sesquiterpene lactones from *Artemisia herba-alba* subsp. *herba-alba*. *Phytochemistry* 28: 3121-3126.
73. Marco JA, Sanz JF, Yuste A, Carda C, Jakupovic J (1991) Sesquiterpene lactones from *Artemisia inculta*. *Phytochemistry* 30:3661-3668.
74. Marco JA, Sanz JF, Jakupovic J, Huneck S (1990) New sesquiterpene lactones and acetylenes from *Chrysanthemum lavandulifolium*. *Tetrahedron* 46: 6931-6938.
75. Jakupovic J, Tan RX, Bohlmann F, Boldt PE, Jia ZJ (1991) Sesquiterpene lactones from *Artemisia ludoviciana*. *Phytochemistry* 30: 1573-1582.
76. Wang XX, Lin CJ, Jia ZJ (2006) Triterpenoids and Sesquiterpenes from *Mulgedium tataricum*. *Planta Med* 72: 764-767. [Crossref]
77. Zhang QF, Luo SD, Wang HY (1998) Two new sesquiterpenes from *Atractylodes macrocephala*. *Chinical and Chemistry Letters* 9: 1097-1106.
78. Bohlmann F, Zdero C (1982) Sesquiterpene lactones and other constituents from *Tanacetum parthenium*. *Phytochemistry* 21: 2543-2548.
79. Hewlett MJ, Begley MJ, Groenewegen WA, Heptinstall S, Knight DW, et al. (1996) Sesquiterpene lactones from feverfew, *Tanacetum parthenium*: isolation, structural revision, activity against human blood platelet function and implications for migraine therapy. *Journal of Chemical Society, Perkin Trans* 22: 1979-1984.
80. Kastner U, Breuer J, Glasl S, Baumann A, Robien W, et al. (1995) Guaianolide-endoperoxide and monoterpene-hydroperoxides from *Achillea nobilis*. *Planta Medica* 61: 83-88.
81. Zdero C, Bohlmann F (1989) Sesquiterpene lactones and other terpenes from *Geigeria* species. *Phytochemistry* 28: 3105-3111.
82. Ahmed AA, Jakupovic J, Bohlmann F, Regaila HA, Ahmed AM (1990) Sesquiterpene lactones from *Xanthium pungens*. *Phytochemistry* 29: 2211-2215.
83. Hausen BM, Breuer J, Weglewski J, Rücker G (1991) α -Peroxylachifolid and other new sensitizing sesquiterpene lactones from yarrow (*Achillea millefolium* L., Compositae). *Contact Dermatitis* 24: 274-280.

84. Appendino G, Gariboldi P, Ano GM (1982) Crispolide, an unusual hydroperoxysesquiterpene lactone from *Tanacetum vulgare*. *Phytochemistry* 21: 1099-1102.
85. Gören N, Tahtasakal E, Pezzuto JM, Cordell GA, Schwartz B, et al. (1994) Sesquiterpene lactones from *Tanacetum argenteum*. *Phytochemistry* 36: 389-303.
86. Öksüz S, Serin S, Topçu G (1994) Sesquiterpene lactones from *Centaurea hermannii*. *Phytochemistry* 35: 435-441.
87. Bulatovic V, Vajs V, Macura S, Juranic N, Milosavljevic S (1997) Highly oxygenated guaianolides from *Anthemis carpatica*. *Journal of Natural Products* 60: 1222-1227.
88. Nagashima F, Suzuki M, Takaoka S, Asakawa Y (1998) New sesqui- and diterpenoids from the Japanese liverwort *Jungermannia infusca* (MITT.) STEPH. *Chem Pharm Bull* 46: 1184-1191.
89. Nagashima F, Suzuki M, Takaoka S, Asakawa Y (1999) New acorane- and cuparane-type sesqui- and new labdane- and seco-labdane-type diterpenoids from the Japanese liverwort *Jungermannia infusca* (Mitt.) Steph. *Tetrahedron* 55: 9117-9121.
90. Chokpaiboon S, Sommit D, Bunyapaiboonsri T, Matsubara K, Pudhom K (2011) Antiangiogenic effect of chamigrane endoperoxides from a Thai mangrove-derived fungus. *Journal of Natural Products* 74: 2290-2299.
91. Chokpaiboon S, Sommit D, Teerawatananond T, Muangsins N, Bunyapaiboonsri T, et al. (2010) Cytotoxic nor-chamigrane and chamigrane endoperoxides from a basidiomycetous fungus. *Journal of Natural Products* 73: 1005-1012.
92. Efang SMN, Brun R, Wittlin S, Connolly JD, Hoye TR, et al. (2009) Okundoperoxide, a bicyclic cyclofarnesylsesquiterpene endoperoxide from *Scleria striatinix* with antiplasmodial activity. *Journal of Natural Products* 72: 280-283.
93. Ma WH, Tan CM, He JC, Duan PS, Qin LP (2011) A novel eudesmene sesquiterpenoid from *Schisandra sphenanthera* stems. *Chemistry of Natural Compounds* 47: 713-717.
94. Adio AM, König WA (2005) Sesquiterpene constituents from the essential oil of the liverwort *Plagiochila asplenoides*. *Phytochemistry* 66: 599-609. [[Crossref](#)]
95. Nagashima F, Matsumura N, Ashigaki Y, Asakawa Y (2003) Chemical constituents of the liverworts *Bryopteris filicina*, *Plagiochila asplenoides* and *Porella canariensis*. *J Hattori Bot Lab* 94: 197-204.
96. Zhao X, Zheng GW, Niu XM, Li WQ, Wang FS, et al. (2009) Terpenes from *Eupatorium adenophorum* and their allelopathic effects on *Arabidopsis* seeds germination. *Journal of Agriculture and Food Chemistry* 57: 478-482.
97. Wang CF, Zhao Y, Liu YZ, Zhang ZZ (2009) Occurrence and biological activities of eremophilane-type sesquiterpenes. *Chemical Research in Chinese Universities* 25: 480-484.
98. He L, Hou J, Gan M, Shi J, Chantrapromma FS, et al. (2008) Cadinane sesquiterpenes from the leaves of *Eupatorium adenophorum*. *Journal of Natural Products* 71: 1485-1488.
99. Müller S, Murillo R, Castro V, Brecht V, Merfort I (2004) Sesquiterpene lactones from *Montanoa hibiscifolia* that inhibit the transcription factor NF- κ B. *Journal of Natural Products* 67: 622-630.
100. Mahmoud AA (1998) Xanthanolides and xanthane epoxide derivatives from *Xanthium strumarium*. *Planta Medica* 64: 724-727.
101. Rustaiyan A, Nahrevanian H, Kazemi M, Larijani K (2007) A new antimalarial agent; effects of extracts of *Artemisia diffusa* against *Plasmodium berghei*. *Planta Medica* 73: 892-902.
102. Takaya Y, Kurumada KI, Takeuji Y, Kim HS, Shibata Y, et al. (1998) Novel antimalarial guaiane-type sesquiterpenoids from *Nardostachys chinensis* roots. *Tetrahedron Lett* 39: 1361-1364.
103. Takaya Y, Takeuji Y, Akasaka M, Nakagawasai O, Tadano T, et al. (2000) Novel guaiane endoperoxides, nardoguaianone A-D, from *Nardostachys chinensis* roots and their antinociceptive and antimalarial activities. *Tetrahedron* 56: 7673-7678.
104. Aguilar-Guadarrama AB, Rios MY (2004) Three new sesquiterpenes from *Croton arboreus*. *Journal of Natural Products* 67: 914-917.
105. Dong JY, Ma XY, Cai XQ, Yan PC, Yue L, et al. (2013) Sesquiterpenoids from *Curcuma wenyujin* with anti-influenza viral activities. *Phytochemistry* 85: 122-128.
106. Todorova M, Vogler B, Tsankova E (2000) Terpenoids from *Achillea setacea*. *Z Naturforsch* 55: 840-845.
107. Mohamed-Elamir F, Nakamura ES, Tawfik WA, Abdel-Azim NS, Abdel-Lateff A, et al. (2015) Rare hydroperoxyl guaianolide sesquiterpenes from *Pulicaria undulata*. *Phytochemistry Letters* 12: 177-181.
108. Sy LK, Brown GD, Haynes R (1998) A novel endoperoxide and related sesquiterpenes from *Artemisia annua* which are possibly derived from allylic hydroperoxides. *Tetrahedron* 54: 4345-4356.
109. Sy LK, Ngo KS, Brown GD (1999) Biomimetic synthesis of arteannuin H and the 3,2-rearrangement of allylic hydroperoxides. *Tetrahedron* 55: 15127-15140.
110. Alza NP, Murray AP (2016) Chemical constituents and acetylcholinesterase inhibition of *Senecio ventanensis* Cabrera (Asteraceae). *Record of Natural Products* 10: 513-518.
111. Rustaiyan A, Faridchehr A, Bakhtiyar M (2017) Sesquiterpene lactones of Iranian Compositae family (Astraceae); their chemical constituents and anti-plasmodial properties of tehranelide. *Orient Journal of Chemistry* 33.